## QG series

QG40-KAXY-1,5E-AV-CM-UL

## Acceleration sensor 2-axis

Non-programmable device

Output: 0,5 - 4,5 V

2-axis horizontal mounting 1-axis hori-/vertical mounting

> Measuring range ± 1,5 g

Housing

Weight Supply voltage


Polarity protection Current consumption Operating temperature Storage temperature Measuring range Centering function

Frequency response (-3dB) Accuracy (overall @20°C) Offset error Non linearity Sensitivity error Resolution

Max mechanical shock

Response time Programming options

Output



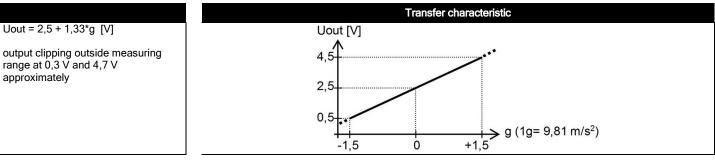
	General specifications 12288, v20210611
ousing	Plastic injection molded housing (Arnite T06 202 PBT black)
Dimensions (indicative)	40x40x25 mm
Mounting	Included: 2x M3x25 mm zinc plated steel pozidrive pan head screws, self-tapping (PZ DIN 7500CZ) Mounting on flat surface only. Screw with maximum Torque 2 Nm
Ingress Protection (IEC 60529)	IP67, IP69K (with IP69K mating connector)
Relative humidity	0 - 95% (non condensing, housing fully potted)
Weight	approx. 45 gram
upply voltage	10 - 30 V dc
Polarity protection	Yes
Current consumption	≤ 10 mA
perating temperature	-40 +80 °C
orage temperature	-40 +85 °C
easuring range	± 1,5 g
entering function	No
equency response (-3dB)	0 - 100 Hz (±25 Hz)
ccuracy (overall @20°C)	0,04 g typ. (offset excluded)
Offset error	± 0,05 g typ. (± 0,1 g 2σ)
Non linearity	±0.02 g typ.
Sensitivity error	± 2,5% typ.
Resolution	1 mg
Temperature coefficient	± 0,3 mg/K typ.
ax mechanical shock	3.500g
utput	0,5 - 4,5 V
Output load	Rload ≥20kΩ, Cload ≤20 nF
Short circuit protection	Yes (max 10 s)
esponse time	< 1,5 ms
rogramming options	not applicable

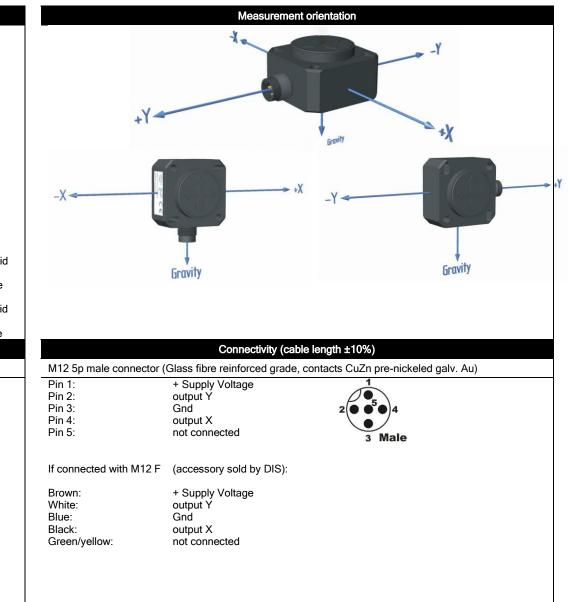






## QG40-KAXY-1,5E-AV-CM-UL





0 g when no acceleration applied

Horizontal mounting: 1-axis or 2-axis usage

Connect output-X and/or output-Y according the plot at the right.

Upside down mounting possible (sensor-nose down)

Vertical mounting: 1-axis usage only Connect output-X or output-Y according the plot at the right.

Connector down: Y-output not valid (will have 1g offset) Mounting with M12 to top possible

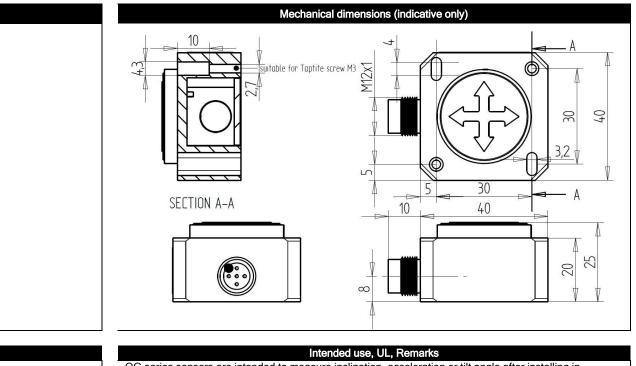
Connector side: X-output not valid (will have 1g offset) Mounting with M12 to left possible

Connection

Wire / pin coding

## QG series





QG series sensors are intended to measure inclination, acceleration or tilt angle after installing in machines, equipment and systems. Flawless function in accordance with the specifications is ensured only when the device is used within its specifications. This device is not a safety component according to the EU Machine Directive (ISO13849). For full redundancy two devices can be used in the application. Modifications or non-approved use are not permitted and will result in loss of warranty and void any claims against the manufacturer.

UL & c-UL listed product (File number E312057, UL508 standards UL60947-5-2 & CSA-C22,2 No. 14) Product Identity / Category Code Number (CCN): Industrial Control Equipment / NRKH & NRKH7 Enclosure rating: type 1, Ambient temperature: max 80 °C (see also datasheet, lowest value applies) Electrical ratings: Intended to be used with a Class 2 power source in accordance with UL1310, max. input Voltage 32V dc (see also datasheet, lowest value applies), max. current 200mA Accessory Cable Assembly: Any UL-listed (CYJV/7) mating connector with mechanical locking, wire thickness of at least 30 AWG (0,05 mm²), recommended ≤23 AWG (≥0,25 mm²)

As this device is accelerometer-based the sensor is inherent sensitive for accelerations/vibrations. Application specific testing must be carried out to check whether this sensor will fulfil your requirements.