# QG series



QG40-KD-030E-AI-CM-UL

### **Inclination sensor**


2-axis

Non-programmable device

Output: 4 - 20 mA

2-axis horizontal mounting 1-axis hori-/vertical mounting

 $\begin{array}{c} \text{Measuring range} \\ \pm 30^{\circ} \end{array}$ 





Housing
Dimensions (indicative)
Mounting
Ingress Protection (IEC 60529)
Relative humidity
Weight
Supply voltage
Polarity protection
Current consumption
Operating temperature
Storage temperature
Measuring range
Centering function
Frequency response (-3dB)
Accuracy (overall @20°C)
Offset error
Non linearity
Sensitivity error
Resolution
Temperature coefficient
Max mechanical shock
Output
Output load
Short circuit protection
Output refresh rate
Programming options

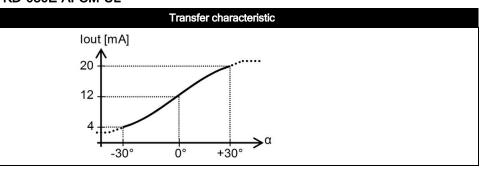
General specifications 12281, v20210611
Plastic injection molded housing (Arnite T06 202 PBT black)
40x40x25 mm
Included: 2x M3x25 mm zinc plated steel pozidrive pan head screws, self-tapping (PZ DIN 7500CZ)  Mounting on flat surface only. Screw with maximum Torque 2 Nm
IP67, IP69K (with IP69K mating connector)
0 - 95% (non condensing, housing fully potted)
approx. 45 gram
10 - 30 V dc
Yes
≤ 10 mA ( excluding output signal )
-40 +80 °C
-40 +85 °C
± 30°
No
0 - 10 Hz (±2,5 Hz)
0,6° typ. (offset excluded)
± 1° typ. (± 3° 2σ)
± 0,4° typ.
± 2% typ., Repeatability 0.1°
0,03°
± 0,02°/K typ.
3.500g
4 - 20 mA
Rload $\leq$ (50*Vs -300) ( $\Omega$ ) (Eg: Vs = 24 V: Rload $\leq$ 900 $\Omega$ )
Yes (T<55°C), Max 10 s (T>55°C)
continuous (analog)
not applicable

## **QG** series

# DIS sensors

lout = 12 + 16\*(sin(α) [mA] Outside measuring range sensor transfer formula is valid until clip level of approximately 2.5mA & 22.5mA

#### QG40-KD-030E-AI-CM-UL



0° positions drawn in plot at the right.

Horizontal mounting: 1-axis or 2-axis usage Connect output-X and/or output-Y according the plot at the right.

In case of 2-axis usage: Tilting one axis will influence the other axis, significant influence (10%) when > 25°.

Upside down mounting possible (sensor-nose down)

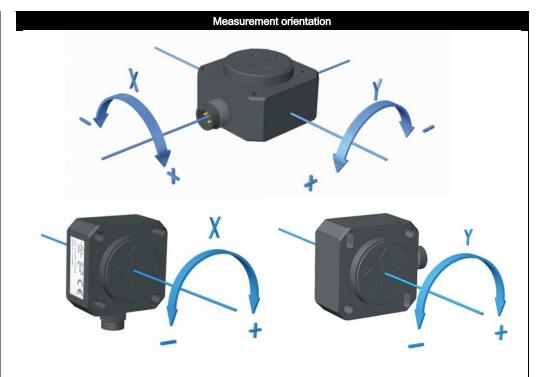
Vertical mounting: 1-axis usage only Connect output-X and/or output-Y according the plot at the right.

Connector down: Y-output not valid Mounting with M12 to top possible

Connector side: X-output not valid Mounting with M12 to left possible

#### Connection

Wire / pin coding



#### Connectivity (cable length ±10%)

M12 5p male connector (Glass fibre reinforced grade, contacts CuZn pre-nickeled galv. Au)

Pin 1: + Supply Voltage
Pin 2: output Y
Pin 3: Gnd
Pin 4: output X
Pin 5: not connected

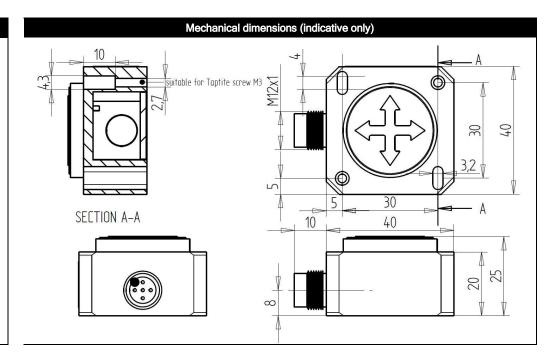


If connected with M12 F (accessory sold by DIS):

Brown: + Supply Voltage

White: output Y
Blue: Gnd
Black: output X
Green/yellow: not connected





#### Intended use, UL, Remarks

QG series sensors are intended to measure inclination, acceleration or tilt angle after installing in machines, equipment and systems. Flawless function in accordance with the specifications is ensured only when the device is used within its specifications. This device is not a safety component according to the EU Machine Directive (ISO13849). For full redundancy two devices can be used in the application. Modifications or non-approved use are not permitted and will result in loss of warranty and void any claims against the manufacturer.

UL & c-UL listed product (File number E312057, UL508 standards UL60947-5-2 & CSA-C22,2 No. 14) Product Identity / Category Code Number (CCN): Industrial Control Equipment / NRKH & NRKH7 Enclosure rating: type 1, Ambient temperature: max 80 °C (see also datasheet, lowest value applies) Electrical ratings: Intended to be used with a Class 2 power source in accordance with UL1310, max. input Voltage 32V dc (see also datasheet, lowest value applies), max. current 200mA Accessory Cable Assembly: Any UL-listed (CYJV/7) mating connector with mechanical locking, wire thickness of at least 30 AWG (0,05 mm²), recommended ≤23 AWG (≥0,25 mm²)

As this device is accelerometer-based the sensor is inherent sensitive for accelerations/vibrations. Application specific testing must be carried out to check whether this sensor will fulfil your requirements.