### QG series

QG40N-KAXYZh-4,0-AI-PT

### Acceleration sensor 3 axis

Factory programmable device Output: 4 - 20 mA

Measuring range factory programmable between 0,1 g and 16 g

Measuring range Factory defaults: ± 4 g



# <u>(</u>

Housing
Dimensions (indicative)
Mounting
Ingress Protection (IEC 60529)
Relative humidity
Weight
Supply voltage
Polarity protection
Current consumption
Operating temperature
Storage temperature
Measuring range
Centering function
Frequency response (-3dB)
Accuracy (overall @20°C)
Offset error
Non linearity
Sensitivity error
Resolution
Temperature coefficient
Max mechanical shock
Output
Output load
Short circuit protection
Output refresh rate
Programming options

General specifications 11940, v20230725
Plastic injection molded housing (Arnite T06 202 PBT black)
40x40x25 mm
Included: 2x M3x25 mm zinc plated steel pozidrive pan head screws, self-tapping (PZ DIN 7500CZ) Mounting on flat surface only. Screw with care
IP67
0 - 95% (non condensing, housing fully potted)
approx. 45 gram (cable excluded)
10 - 30 V dc
Yes
≤ 15 mA ( excluding output signal )
-40 +80 °C
-40 +80 °C
Factory defaults: ± 4 g
Yes (12 mA = 0 G), range: $\pm 5^{\circ}$ (horizontal axes only)
0 - 50 Hz
overall 0,15 g typ.
$\pm$ 30 mg typ. ( $\pm$ 60 mg 2 $\sigma$ ) after zero adjustment
±0,04 g typ.
± 2% typ.
4 mg
± 1 mg/K typ.
10.000g
4 - 20 mA
Rload ≤ (50*Vs -300) (Ω) (Eg: Vs = 24 V: Rload ≤ 900 Ω)
Yes (T<55°C), Max 10 s (T>55°C)
3 ms
Factory programmable only

## QG series

lout = 12 + 2\*g [mA]

clipping outside measuring range

Zeroing: eliminate mech. offsets

Connect zeroing input to ground

The default 0 g position is when the sensor is mounted horizontal or vertical and no acceleration is

The Z-axis is compensated for 1g

Connect output-X and/or output-Y and/or output-Z according the plot at the right

Mounting horizontal position

The two horizontal axes can be

zero-ed within ±5° tilt to eliminate

The axis parallel to earth gravity

up. Normally the zeroing input

should be left unconnected.

applied.

earth gravity.

mounting offsets.

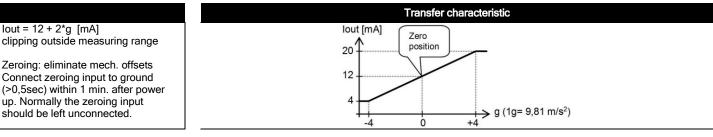
cannot be zero-ed.

Wire / pin coding

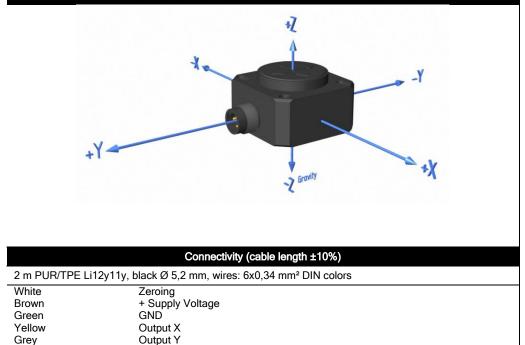
Connection

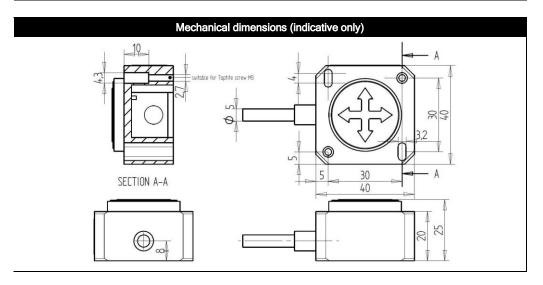


#### QG40N-KAXYZh-4.0-AI-PT









Output Z

#### Intended use, Remarks

QG series sensors are intended to measure inclination/acceleration/tilt. Flawless function (acc. spec.) is ensured only when used within specifications. This device is not a safety component acc. to EU Machine Directive (ISO13849). For full redundancy two devices can be used. Modifications or non-approved use will result in loss of warranty and void any claims against the manufacturer.

As this device is accelerometer-based the sensor is inherent sensitive for accelerations/vibrations. Application specific testing must be carried out to check whether this sensor will fulfil your requirements.

Pink